Institutional Effectiveness

Alumni Career Insights & First Destination Dashboards

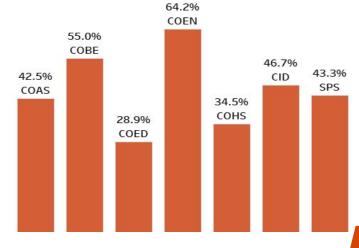
Shari Ellertson & Eric White
Office of Institutional Effectiveness

Overview of Career Insights Dashboards

- EMSI / Lightcast study of all living Boise State alumni with a bachelor's or above (~90k alumni)
- Overall Match Rate = 43.6% (UG = 42.9%; GR 49.1%)
 - Match rate <u>is</u> the percent of alumni for whom Lightcast found a match
 - o Match rate **is not** the rate of employment
- Explore:
 - $\circ \quad \hbox{\it Career outcomes, in-field, employers, locations, skills}$
 - Major to career pathways and vice versa
 - o Data available by college, department, and award level

boisestate.edu/ie/interactive-dashboards/alumni-career-dashboards





Match Rates vary by discipline

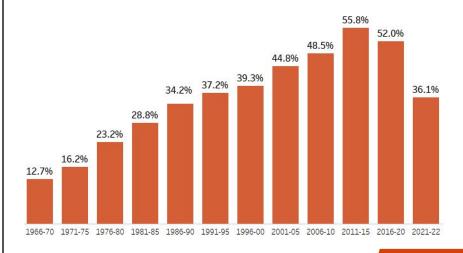
 may reflect differences in how employment is sought or communicated

boisestate.edu/ie/interactive-dashboards/alumni-career-dashboards

Office of Institutional Effectiveness

B

Alumni Career Insights - Match Rates by Completion Year

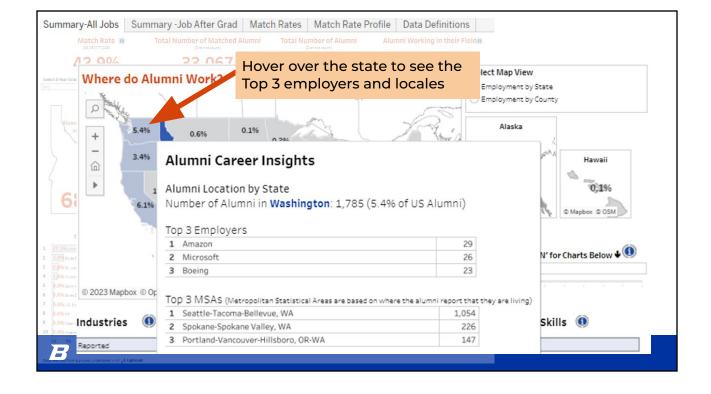


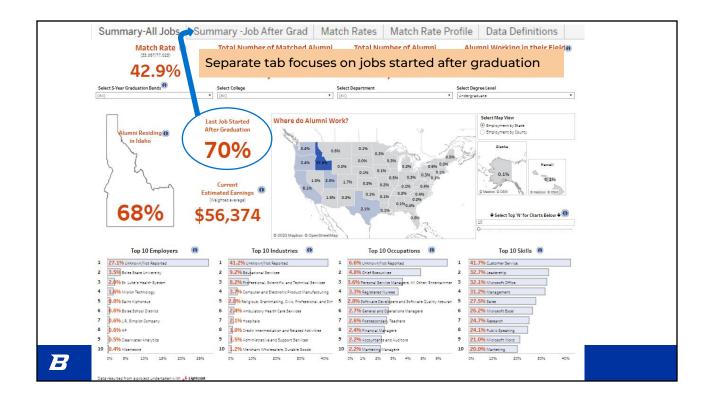
Match Rates also vary by year of graduation

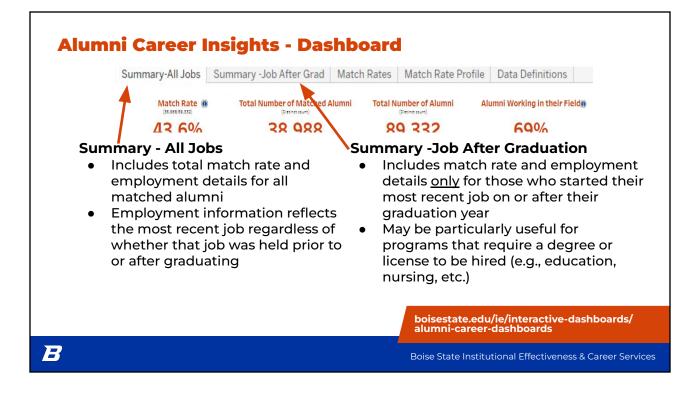
boisestate.edu/ie/interactive-dashboards/alumni-career-dashboards

E



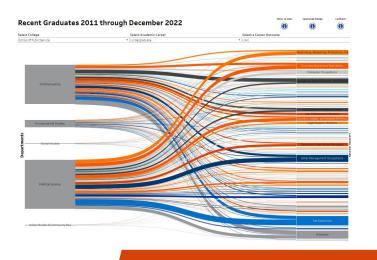




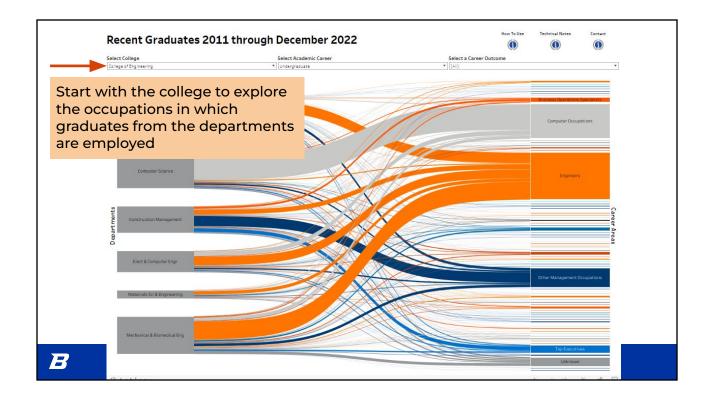


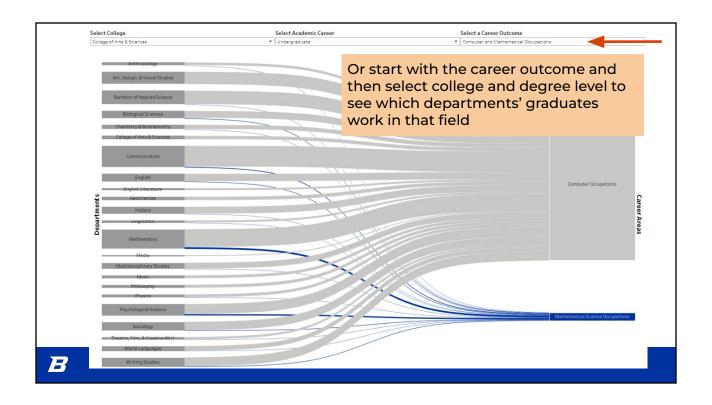
Alumni Career Insights - Career Pathways

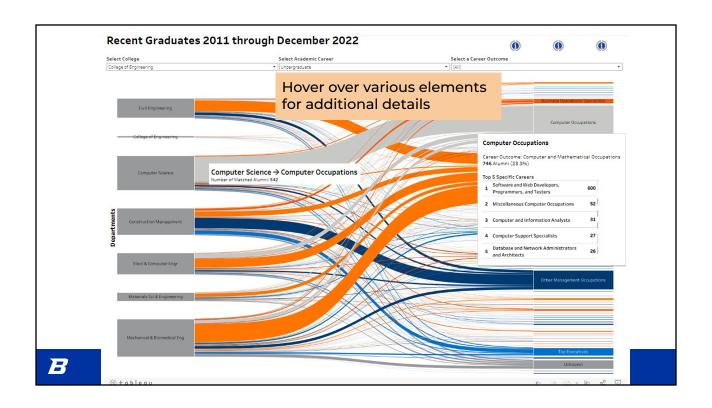
- Illustrates pathways that students have taken from the department of their major to a career outcome or vice versa
- Limited to graduates from 2010-11 through 2021-22



E







Overview of First Destination Analysis

What is First Destination?

- Captures information regarding how our graduates fare in their careers within six months of graduation.
- National Association of Colleges and Employers (NACE); 3,100 institutions

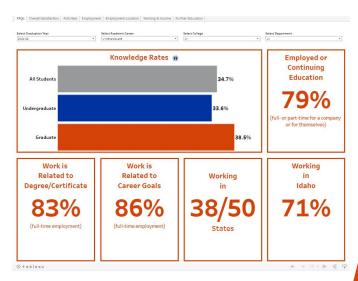
New First Destination Dashboard

- Result of two surveys at-graduation & six months later
- Updates annually each spring semester with data from prior academic year
- Most recent Knowledge Rate of 34.7%
- Explore alumni self-reported activities after graduation, including primary activity, location, income range, further education, etc.

B

Office of Institutional Effectiveness

First Destination Dashboard - Landing Page & Tabs



Landing page highlights frequently used data

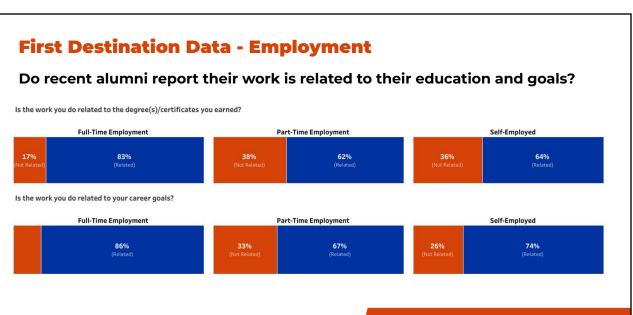
- Can be filtered by Year,
 College, & Department
 - Major/Plan filter in development for future

Tabs available

- Overall Satisfaction
- Post-graduation Activities
- o Employment
- Wages & Income
- Further Education

boisestate.edu/ie/interactive-dashboards/first-destination-survey

E



boisestate.edu/ie/interactive-dashboards/ first-destination-survey

Office of Institutional Effectiveness

First Destination Data - Employment Location

What percent of recent alumni work in Idaho and/or the Treasure Valley?

Of those working in the United States, will you be working in Idaho?





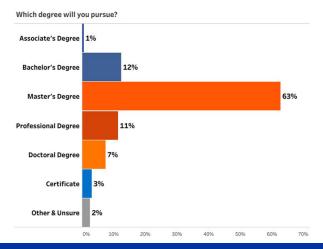


- 71% of undergraduate of respondents from 2021-22 indicated they were employed in Idaho
- Of those employed in Idaho, 91% reported working in the Treasure Valley (65% of all undergraduates)

boisestate.edu/ie/interactive-dashboards/ first-destination-survey

First Destination Data - Further Education

Do recent alumni plan to continue their education?



- 28% of undergraduate of respondents plan to further their education
- Of those, 63% plan to pursue a master's degree
- 53% of undergraduate respondents who plan to pursue another degree plan to enroll at Boise State

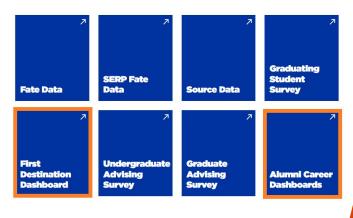
boisestate.edu/ie/interactive-dashboards/ first-destination-survey

B

Office of Institutional Effectiveness

Interactive Dashboard Webpage

Both dashboards (plus others) are available on the Institutional Effectiveness Interactive Dashboard Portal: boisestate.edu/ie/interactive-dashboards



boisestate.edu/ie/interactive-dashboards

Additional Resources

- Top-level Summary of the EMSI / Lightcast Analysis Results
 - o boisestate.edu/ie/interactive-dashboards/alumni-outcomes-project/
- Upcoming Office Hours
 - o October 24, 11 12 p.m.
 - November 1, 3 4 p.m.
- For questions or more information, contact us:
 - o Shari Ellertson, shariellertson@boisestate.edu
 - o Eric White, ericmwhite@boisestate.edu
 - o <u>ie@boisestate.edu</u>

boisestate.edu/ie/interactive-dashboards

B